


FIG 2
POLYIMIDE PAD
ADF6-30-03.5-XXX-4-X-XR SHOWN
(SOME CENTER FEATURES REMOVED FOR CLARITY)


TABLE 3		
-No OF		
POS IN	"G"	
ROW		
10 POS	3.03	[0.119]
20 POS	6.21	[0.244]
30 POS	9.38	[0.369]
40 POS	12.56	[0.494]
50 POS	15.73	[0.619]
60 POS	18.91	[0.744]
70 POS	22.08	[0.869]
80 POS	25.26	[0.994]
90 POS	28.43	[1.119]
100 POS	31.61	[1.244]

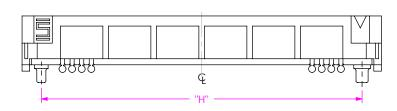
TABLE 8		
LEADSTYLE	"N"	
-03.5	3.86 [0.152]	
-07.5	7.86 [0.309]	

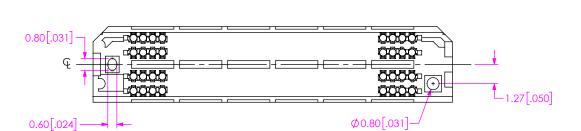


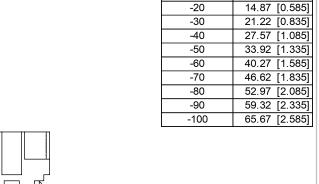
F:\DWG\MISC\MKTG\ADF6-XXX-XX.X-XXX-X-X-XR-MKT.SLDDRW

REVISION B









└-0.75[.030] (2 PLCS)

TABLE 6		
No OF POS PER ROW	"J"	
-10	9.945 [0.3915]	
-20	16.295 [0.6415]	
-30	22.645 [0.8915]	
-40	28.995 [1.1415]	
-50	35.345 [1.3915]	

TABLE 5

"H"

8.52 [0.335]


No OF POS

PER ROW -10

FIG 3

-A: ALIGNMENT PIN

ADF6-30-03.5-XXX-4-X-A-XR SHOWN
(SAME AS FIG 1, EXCEPT AS SHOWN)
(SOME CENTER FEATURES REMOVED FOR CLARITY)



F:\DWG\MISC\MKTG\ADF6-XXX-XX.X-XXX-X-X-X-XR-MKT.SLDDRW